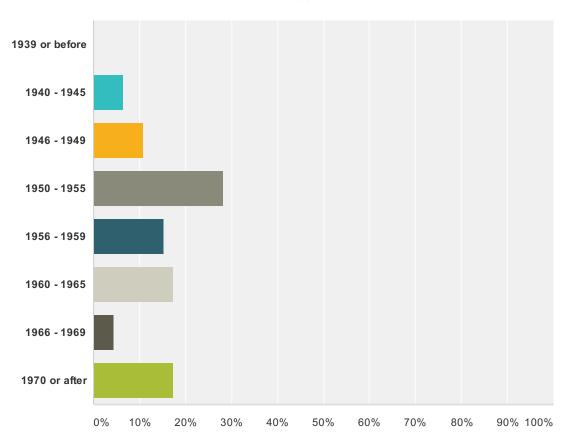
Q1 In what year did you received your first Train Set.

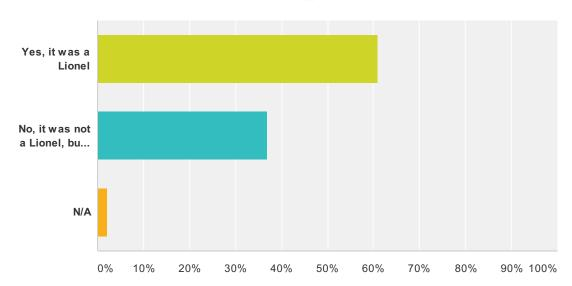
Answered: 46 Skipped: 0



Answer Choices	Responses	
1939 or before	0.00%	0
1940 - 1945	6.52%	3
1946 - 1949	10.87%	5
1950 - 1955	28.26%	13
1956 - 1959	15.22%	7
1960 - 1965	17.39%	8
1966 - 1969	4.35%	2
1970 or after	17.39%	8
Total		46

Q2 Was your first set a Lionel or another Manufacturer

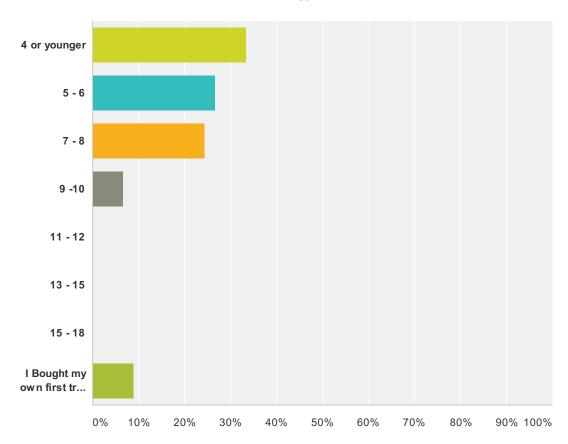
Answered: 46 Skipped: 0



nswer Choices	Responses	
Yes, it was a Lionel	60.87%	28
No, it was not a Lionel, but a competitive brand.	36.96%	17
N/A	2.17%	1
otal		46

Q3 How old were you when you received (or purchaed) your first Train Set - Lionel or otherwise?

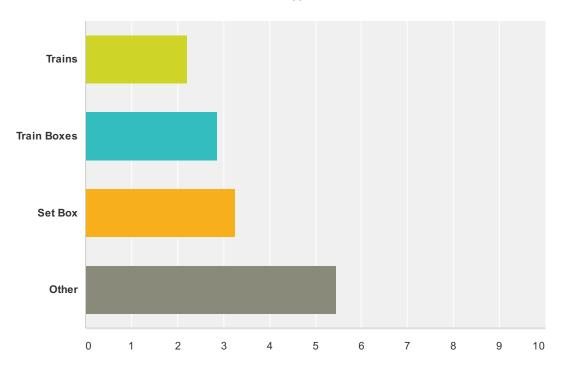
Answered: 45 Skipped: 1



Answer Choices	Responses	
4 or younger	33.33%	15
5 - 6	26.67%	12
7 - 8	24.44%	11
9 -10	6.67%	3
11 - 12	0.00%	0
13 - 15	0.00%	0
15 - 18	0.00%	0
I Bought my own first train set when I was over 18	8.89%	4
Total		45

Q4 Do you still have your first train Set?

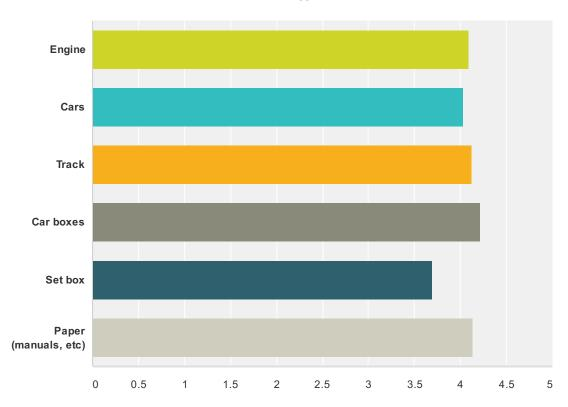
Answered: 46 Skipped: 0



	Have trains and boxes	Have trains, no boxes	No longer have set - was sold	No longer have set - I sold	Set no longer here, but I not remember my replaced with simular		NA	Total	Av erage Rating
Trains	32.61%	41.30%	8.70%	8.70%	6.52%	2.17%	0.00%		
	15	19	4	4	3	1	0	46	2.22
Train	42.86%	14.29%	14.29%	8.57%	0.00%	2.86%	17.14%		
Boxes	15	5	5	3	0	1	6	35	2.86
Set	38.71%	9.68%	16.13%	6.45%	3.23%	3.23%	22.58%		
Box	12	3	5	2	1	1	7	31	3.26
Other	11.11%	11.11%	0.00%	11.11%	0.00%	0.00%	66.67%		
	1	1	0	1	0	0	6	9	5.44

Q5 If you still have your first Lionel train set (the original set), what condition is it in now?

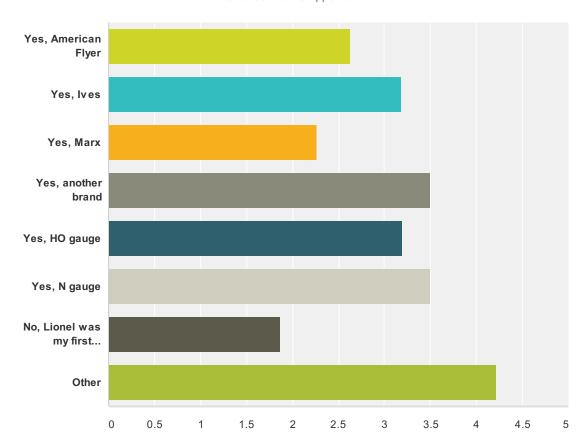
Answered: 38 Skipped: 8



	Absoluetly Mint	Like New	Excellent	Very Good	Good	Fair	Poor	N/A	Total	Av erage Rating
Engine	7.89%	2.63%	15.79%	28.95%	21.05%	7.89%	5.26%	10.53%		
	3	1	6	11	8	3	2	4	38	4.0
Cars	7.89%	2.63%	18.42%	23.68%	23.68%	13.16%	0.00%	10.53%		
	3	1	7	9	9	5	0	4	38	4.0
Track	8.33%	5.56%	8.33%	11.11%	19.44%	16.67%	0.00%	30.56%		
	3	2	3	4	7	6	0	11	36	4.1
Car boxes	5.88%	8.82%	2.94%	11.76%	2.94%	14.71%	5.88%	47.06%		
	2	3	1	4	1	5	2	16	34	4.2
Set box	2.94%	8.82%	2.94%	5.88%	0.00%	5.88%	2.94%	70.59%		
	1	3	1	2	0	2	1	24	34	3.7
Paper	2.86%	2.86%	14.29%	8.57%	5.71%	5.71%	5.71%	54.29%		
(manuals, etc)	1	1	5	3	2	2	2	19	35	4.1

Q6 Did you have another brand train set before Lionel?

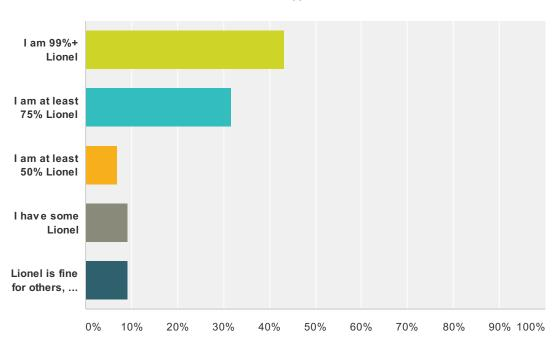
Answered: 43 Skipped: 3



	This was my first Set	I had this brand	I never had this brand	I still have and enjoy this brand	N/A	Total	Av erage Rating
Yes, American Flyer	25.00%	8.33%	50.00%	12.50%	4.17%		
·	6	2	12	3	1	24	2.63
Yes, Ives	0.00%	0.00%	88.24%	5.88%	5.88%		
	0	0	15	1	1	17	3.18
Yes, Marx	30.43%	21.74%	39.13%	8.70%	0.00%		
	7	5	9	2	0	23	2.26
Yes, another brand	7.14%	7.14%	50.00%	0.00%	35.71%		
	1	1	7	0	5	14	3.50
Yes, HO gauge	6.25%	25.00%	37.50%	6.25%	25.00%		
	1	4	6	1	4	16	3.19
Yes, N gauge	0.00%	6.25%	62.50%	6.25%	25.00%		
	0	1	10	1	4	16	3.50
No, Lionel was my first	76.67%	0.00%	3.33%	0.00%	20.00%		
branded set	23	0	1	0	6	30	1.87
Other	11.11%	0.00%	11.11%	11.11%	66.67%		
	1	0	1	1	6	9	4.22

Q7 Today, please identify your preferences

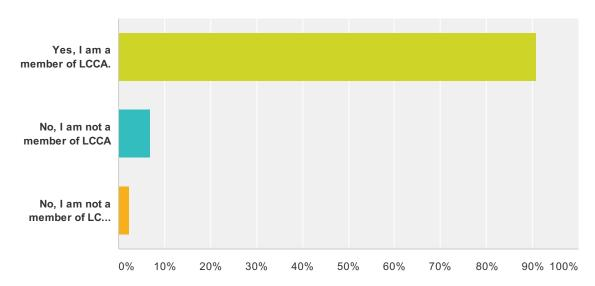
Answered: 44 Skipped: 2



swer Choices	Responses	
I am 99%+ Lionel	43.18%	19
I am at least 75% Lionel	31.82%	14
I am at least 50% Lionel	6.82%	3
I have some Lionel	9.09%	4
Lionel is fine for others, but I favor another brand	9.09%	4
ial		44

Q8 Are you a member of The Lionel Collectors Club of America?

Answered: 44 Skipped: 2



nswer Choices		ses
Yes, I am a member of LCCA.	90.91%	40
No, I am not a member of LCCA	6.82%	3
No, I am not a member of LCCA but I am considering joining. I will go to www.lionelcollectors.org and join	2.27%	1
otal		44